

Silver	Arts	Award	Log	book
--------	------	-------	-----	------





Congratulations on starting your Silver Arts Award journey!

If you're taking your Arts Award with Crafts Council,
that means you'll be focussing on artforms that challenge
your making skills and work with materials and
tools you might not have tried before.

Use this journal to record your own learning, plan, and reflect.

Draw, write, collage, stick, stitch...this is your sketchbook to


experiment with!

Remember, you can reach your Arts Award adviser via the email address they've provided for advice, and you can find out about how Crafts Council can help you explore the world of craft and making by reading our Arts Award resource:

www.craftscouncil.org.uk/what-we-do/artsaward

Silver Arts Award Unit Checklist	
Level 2 Award in the Arts	>
Unit 1: Arts Practice and Pathways	\geq
Part A: Identify and plan an arts challenge	>
Part B: Implement and review the arts challenge	\geq
Part C: Review arts events	>
Part D: Arts research	\geq
Unit 2: Arts Leadership	
Part A: Identify leadership role and plan the project's aims	
Part B: Plan the practical issues	
Part C: Effective arts leadership	
Part D: Working effectively with others	
Part E: Review the project and leadership role	
3	

About you
What are your expectations for Silver Arts Award?
What new creative techniques would you like to learn?
What are some other skills you would like to develop?
What's something you're really passionate about?
Unit 1: Identify and plan an arts challenge 4
4




Arts Challenge...

Chosen artform:

What do you think are your strengths in that artform?
What would you like to get better at?
What goal will you set yourself?


You can use this chart to plan the steps needed to complete your challenge:

υ I					i
nplet					1
com					
Date to complete					1
1					
					1
					1
1					1
					1
i					
					1
					1
Step:					1
on St					1
Action Step:					
b	 	 	 	 	 1

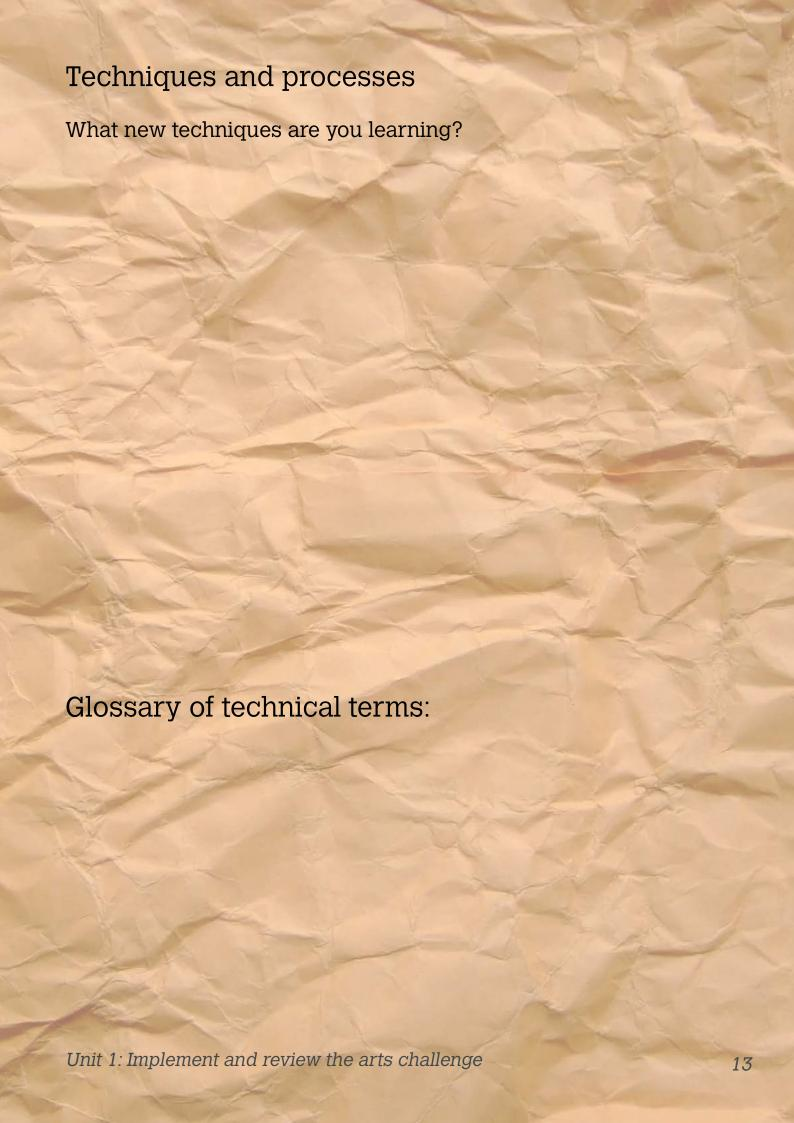


Record your learning:

Use this space to record the new skills and processes you're learning.



What tools and equipme	ent are you using?	
l'echnical Difficulties!		
Technical Difficulties! Challenges	Solutions	
	Solutions	



How did it go?

USe this space to gather feedback and organise your thoughts for your challenge review...


What went well?

What could you improve next time?

Other people's feedback	
What did others think of your progress on the challenge?	
Unit 1: Implement and review the arts challenge	15

Final Review

Use this space to present your final review of your Arts Challenge. If you have used another medium to present your review, you can provide links. screenshots and photos as evidence for this



Review Arts Events...

Use this space to stick evidence of arts events that you've been to (tickets, photos etc) and make notes for your review

What creative impact did the event have?

Arts pathways	
Use this space to record information meeting with an arts practitioner	
	Who would you like to meet?
What would you like to ask them	1?

All about

Use this page to record information and evidence about your arts practitioner's career and work

Pathways in	

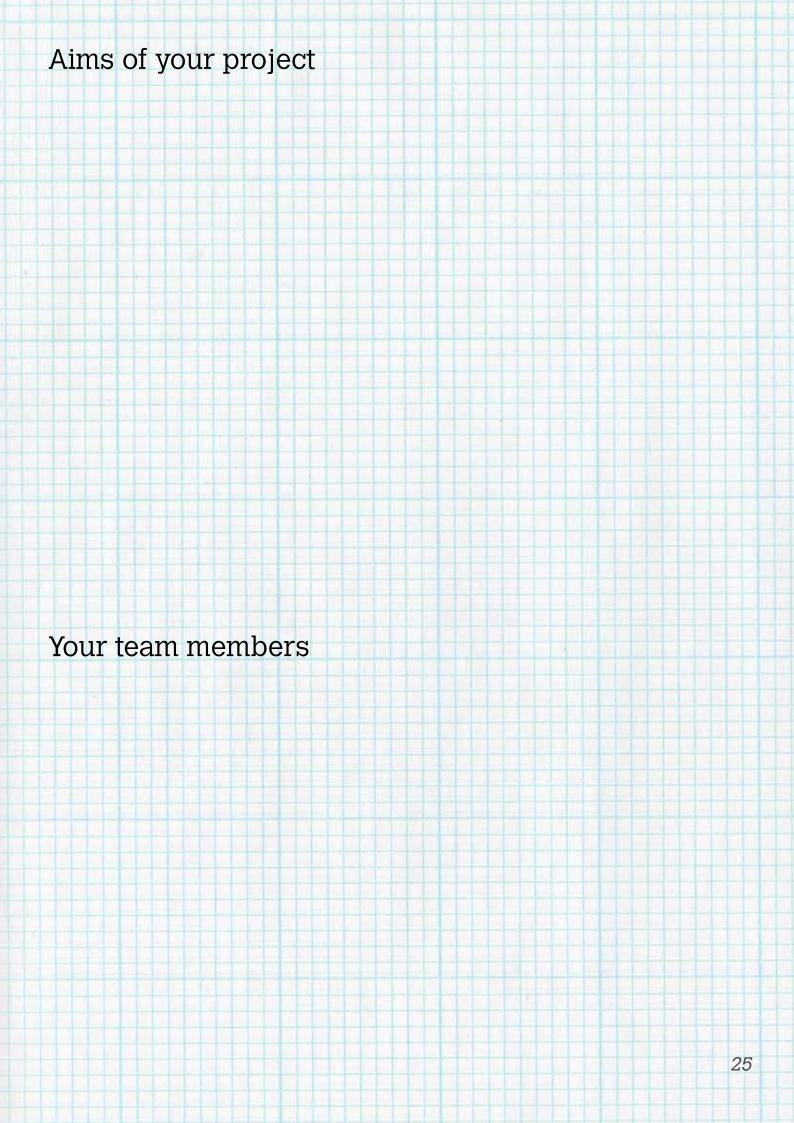
Use this page to record what you've found out about careers and opportunities in your chosen artform

The Future
Use this page to map out where you'd lke to take your
newfound skills and knowledge. Do you see yourself having a career in your chosen art form? Or do you want
to try something new?
23

Arts Leadership

Use this page to record your thoughts on what qualities and skills you need to have or develop for your leadership role

Your leadership role



You can use this chart to plan the practical aspects of your project

Action Step: Date to complete



28

Use this log to record times that you've worked well with others, or managed differing opinions

				Date
				(1)
				pened
				1 1 1 1 1 1 1
				1 1 1 1 1 1
				1

29

<u> </u>	
0	
Φ	
0	
7	
0.	
proje	
_	
7	
you	
2	
\sim	
-	
$\mathcal{O}_{\mathcal{I}}$	
rir	
7	
\supset	
7	
Ω	
7	
\subseteq	
7	
N	
7	
w	
Д	
or hazards	
0	
70	
0.5	
X	
S	
Н	
1	
any	
Н	
a	
Φ	
D	
K	
2	
7	
σ	
nanage	
m	
lm	
ill m	
vill m	
will m	
will m	
u will n	
will n	
u will n	
ou will n	
ou will n	
ou will n	
ou will n	
ou will n	
ou will n	
ou will n	
ut how you will n	
ou will n	
ut how you will n	
bout how you will n	
out how you will n	
bout how you will n	
bout how you will n	
bout how you will n	
bout how you will n	
bout how you will n	
bout how you will n	
bout how you will n	
bout how you will n	
bout how you will n	
bout how you will n	
irt to think about how you will n	
bout how you will n	
hart to think about how you will n	
irt to think about how you will n	
hart to think about how you will n	
s chart to think about how you will n	
hart to think about how you will n	
is chart to think about how you will n	
is chart to think about how you will n	
is chart to think about how you will n	
is chart to think about how you will n	
is chart to think about how you will n	
is chart to think about how you will n	
n use this chart to think about how you will n	
is chart to think about how you will n	
n use this chart to think about how you will n	
an use this chart to think about how you will n	
an use this chart to think about how you will n	
an use this chart to think about how you will n	
an use this chart to think about how you will n	
an use this chart to think about how you will n	

How will you manage it?					
Who does it affect?					
Risk/hazard					

Project evidence:

Use these pages to record evidence of you completing your project, in photos, recordings, interviews, screenshots, links...anything that shows your progress!



Feedback

Use this page to record some of the feedback you've received from others about your project

Reflection on: Leadership skills

Use this page to record how you feel your leadership skills have developed

What went well?

What could you improve next time?

Reflection on: planning skills	
How did your project plan work?	
What went well?	
 What could you improve next time?	
Unit 2: Review the project and leadership role	76

Reflection on: what went well?

Use this space to shout really loud about what went brilliantly with your project!

